

(A High Impact Factor, Monthly, Peer Reviewed Journal) Visit: <u>www.ijirset.com</u> Vol. 8, Issue 4, April 2019

Shear Strengthening the RC Member with GFRP Stirrups

Dr. S.Charles Ruskin Kumar^{*} Dr.V.Rajesh Kumar^{*} Mrs. Anne Chandra J[#], Mr. John Thangam P[#], Mr. Justin Rai D R^{#,} Mr. Jein Jenish[#].

* Professor, Department of Civil Engineering, Mar Ephraem College of Engineering and Technology, Marthandam,

Tamil Nadu, India

Assistant Professor, Department of Civil Engineering, Mar Ephraem College of Engineering and Technology,

Marthandam, Tamil Nadu, India

ABSTRACT : Strengthening of reinforced concrete (RC) structures using externally bonded Fibre reinforced polymer (FRP) composites is an effective method of improving the structural performance under both service and ultimate load conditions RC beams failing in shear are to be taken for study and they have to be rehabilitated using the following FRP composites using hand lay-up technique. Carbon Fibre Continuous Tow [CFRP(C)] Composite, Carbon Fibre Scrap [CFRP(S)] Composite, Hybrid combination of CFRP(C) and GFRP composite- [H-CF(C)-GFRP], Hybrid combination of CFRP(S) and GFRP composite- [H-CF(S)-GFRP], Hybrid combination of CFRP(S) and CFRP(S)]

KEYWORDS: Glass Fibre Reinforced Polymer (GFRP), Shear Strengthening, Jacketing, Wrapping, Compressive strength, Tensile strength, Flexural strength.

I. INTRODUCTION

Strengthening of reinforced concrete (RC) structures using externally bonded Fibre reinforced polymer (FRP) composites is an effective method of improving the structural performance under both service and ultimate load conditions. It is a rather simple and economical approach to meet the increased load carrying capacity for a structure. The use of lay-up FRP composites under increased load conditions reveals a reduced deflection and smaller crack widths. Also, the use of composites offers several advantages like ease of bonding to curved or irregular surfaces, lightweight/ease of application and fibre flexibility to orient in a desired direction for strengthening. Furthermore, its high stiffness, high fatigue strength and good durability make it an excellent choice for infrastructure strengthening. Compared to traditional methods used for infrastructure strengthening that involve partial or complete shutting down of facilities, strengthening involving FRP laminates is less time consuming and does not involve large displacements of the resources.

Various RC structural elements such as beams, slabs and columns can be strengthened using externally bonded FRP sheets. In recent years several studies have been conducted to investigate the flexural strengthening of RC members. However, few have concentrated on shear strengthening. The importance of shear strengthening may be considered even more critical than that of flexural strengthening since shear failures occur without advance warning (i.e. sudden) and are more catastrophic compared to flexural failures that are generally progressive in nature and provide ample warning of failure. Deficiencies in shear can be due to: [23]

- insufficient shear reinforcement,
- use of outdated codes,
- a reduction in the steel area due to corrosion, or
- an increase in the service load due to change of occupancy for the structure



(A High Impact Factor, Monthly, Peer Reviewed Journal) Visit: <u>www.ijirset.com</u>

Vol. 8, Issue 4, April 2019

1. FIBRE REINFORCED POLYMER COMPOSITE MATERIALS

FRP composite materials consist of fibres embedded in or bonded to a matrix with distinct interfaces between them. In this form, both fibres and matrix retain their physical and chemical identities, but they produce a combination of properties that cannot be achieved with either of the constituents acting alone. In general, fibres are the principal load carrying members, while the surrounding matrix keeps them in the desired location and orientation, acts as a load transfer medium between them, and protects them from environmental effects. Commercially, the principal fibres come in various types of glass and carbon as well as aramid. Other fibres, such as boron, silicate carbide and aluminium oxide, are in limited usage. All fibres can be incorporated into a matrix either in continuous lengths or in discontinuous (chopped) lengths.

A polymer used as a matrix, is defined as a long chain molecule containing one or more repeating units of atoms, joined together by strong covalent bonds. Polymers are divided into two broad categories: thermoplastics and thermosets. Among the thermoset polymeric materials, epoxies and polyesters are widely used, mainly because of the ease of processing.

APPLICATION OF FIBRE REINFORCED COMPOSITES IN STRUCTURES

FRPs can be used in the concrete structures in the following forms:

- Plates at a face of structural elements to improve the shear capacity.
- Bars as reinforcements in beams and slabs, replacing the steel bars.
- Cables- as tendons and post tension members in suspension and bridge girders.
- Wraps- around concrete members to confine concrete and improve the compressive strength.

MATERIALS FOR STRENGTHENING OF STRUCTURES

Figure (1.1) presents a comparison of stress-strain behaviour of materials that are available for strengthening of structures. It can be seen that a non metallic fibres have strengths that are 10 times more than that of steel. The ultimate strain of these fibres is also very high. In addition, density of these materials is approximately one- third that of steel. Due to its corrosion resistance FRPs can be applied on the surface of the structure without worrying about its deterioration due to environmental attack.



(A High Impact Factor, Monthly, Peer Reviewed Journal) Visit: <u>www.ijirset.com</u> Vol. 8, Issue 4, April 2019

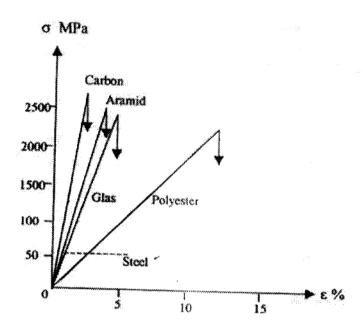


Fig 1.1 Materials for Strengthening of Structures

TYPES AND PROPERTIES OF FRP USED FOR STRENGTHENING

The main fibre types used are carbon (CFRP), glass (GFRP) and aramid (AFRP). GFRP comes in two types – E-glass and AR glass. E-glass is the most common form used but it has the disadvantages that it is attacked by the alkali in fresh concrte grout. AR-glass (AR = alkali resistant) is the answer to this [24].

E-modulus (hence ultimate strain and ultimate tensile strength) is the defining property of all FRPs and dictates the preferred uses for each generic type. Typical properties are given in Table (1.1)

Types of FRP composite	E-modulus (GPa)	Ultimate strain (%)	ultimate tensile strength (MPa)
CFRP(Laminat	165-215	1.3-1.4	2500-3000
e)			
CFRP(sheet)	240-640	0.4-1.6	2650-3800
GFRP(sheet)	65-75	4.3-4.5	2400
AFRP(sheet)	120	2.5	2900

Table (1.1) Properties of FRP Composites



(A High Impact Factor, Monthly, Peer Reviewed Journal) Visit: <u>www.ijirset.com</u> Vol. 8, Issue 4, April 2019

METHODS OF SHEAR STRENGTHENING

The shear strength of RC beams can be substantially increased by bonding FRP strips or sheets as external shear reinforcement. The RC beams may be shear strengthened in various ways: [6]

• Complete wrapping

The whole cross section of beam is covered by FRP. This beam is called wrapped beams.

• U- jacketing

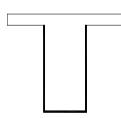
FRP jackets covers the two sides and tension face of the beam.

• Side bonding

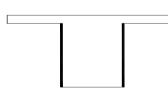
FRP strips bonded to the sides of the beams only.

These types are shown in Figure (1.2)





a. Complete wrapping b. U-jacketing



c. Side bonding

Figure (1.2) Methods of Shear Strengthening

SHEAR REINFORCEMENT SPACING

The transverse FRP reinforcement may be in the form of a continuous wrap or as spaced strips as illustrated in Figure (1.3). The use of strips may be effective in optimizing the amount of material used.



(A High Impact Factor, Monthly, Peer Reviewed Journal) Visit: <u>www.ijirset.com</u> Vol. 8, Issue 4, April 2019

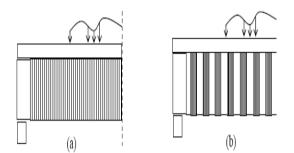


Figure (1.3) Shear Reinforcement Distributions (a) Continuous (b) Strips

FIBRE ORIENTATION

FRP is an anisotropic material with high strength in the direction of the fibres, the fibres may be oriented in such a way to best reinforce diagonal tension cracks. This is achieved by the use of inclined strips Figure (1.4). However, vertical plies are easier to install just as in the case of vertical and inclined stirrups.

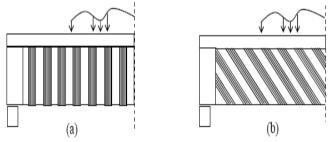


Figure (1.4) Fibre Orientations (a) 90° wrap (b) 45° wrap

II. EXPERIMENTAL PROGRAMME

AIM OF THE INVESTIGATION

Numerous research works has been done on beams strengthened using FRP composites. However only few works have been done using CFRP composites. This project aims at studying the effectiveness of using CFRP(S) for strengthening of beams failing in shear.

SCOPE OF THE PRESENT STUDY

It is a well known fact that carbon fibre continuous tow CFRP(C) is very effective in strengthening of RC structural elements. However it is less popular in India due to its high cost. Hence, in this thesis work an investigation has been made to study the effectiveness of using **carbon fibre scrap CF(S)** for strengthening of RC beams failing in shear. This thesis aims at studying the effectiveness of using CFRP(S) both as monolithic fibre composite and hybrid fibre composite. In hybrid fibre composite the behaviour of CFRP(S) along with Glass fibres and CFRP(C) for rehabilitation of RC beams failing in shear has been investigated. The parameters considered for study are

- Initial cracking load
- Ultimate load
- Energy absorption
- Stiffness at yield and ultimate loads
- Deflection ductility and
- Load-deflection characteristics



(A High Impact Factor, Monthly, Peer Reviewed Journal)

Visit: <u>www.ijirset.com</u>

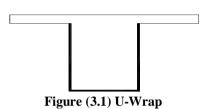
Vol. 8, Issue 4, April 2019

METHODOLOGY USED IN THE WORK

RC beams failing in shear were taken for study and they were rehabilitated using the following FRP composites using **hand lay-up** technique:

- Carbon Fibre Continuous Tow [CFRP(C)] Composite
- Carbon Fibre Scrap [CFRP(S)] Composite
- Glass Fibre [GFRP] Composite
- Hybrid combination of CFRP(C) and GFRP composite- [H-CF(C)-GFRP]
- Hybrid combination of CFRP(S) and GFRP composite- [H-CF(S)-GFRP]
- Hybrid combination of CFRP(C) and CFRP(S) composite- [H-CF(C)-CF(S)RP]

The FRP composites listed above were bonded to the sides and bottom of the RC beams in the form of U-wraps as discussed by **Zhicago Zhang**, 2005 [30] as shown in Figure (3.1).

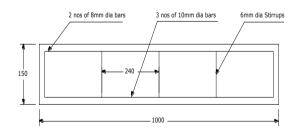


Epoxy resin was used for bonding the fibres to the beams. The behaviour of CFRP(S) treated beams were compared with those of their control beams (beams tested to failure without treatment) and those treated using other composites.

DETAILS OF RC BEAM

Fourteen beams of size $150 \times 150 \times 1000$ mm were taken for study as shown in figure (3.2). Two beams were used as control beams and twelve beams were rehabilitated using FRP composites. As per requirements 3 nos. of 10mmdia bars

were provided on tension side. In order to hold the stirrups, 2nos. of 8mm diameter rods were provided on the compression side also. In order to introduce shear failure in the beams, the spacing of stirrups was increased to 250mm.

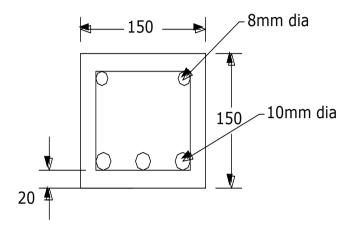


(a) Longitudinal Section of Beam

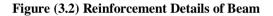


(A High Impact Factor, Monthly, Peer Reviewed Journal) Visit: <u>www.ijirset.com</u>

Vol. 8, Issue 4, April 2019



(b) Transverse Section of Beam



MATERIALS USED FOR CASTING BEAMS

- **Cement**: Ordinary Portland Cement (OPC)-53 grade was used for the investigation.
- Fine Aggregate: Sand passing through IS 4.75 mm sieve conforming to zone II as per IS standard specifications. Specific gravity of fine aggregate was 2.63
- **Coarse aggregate**: Crushed granite aggregate passing through IS 20mm sieve and retained on IS 10mm sieve were used. Specific gravity of coarse aggregate was 2.78
- Steel: Tor steel of Fe 415 grade was used as longitudinal reinforcement where as mild steel Fe 250 was used as transverse reinforcement.
- Mix proportion: The mix proportion of 1: 1.58: 3.46 with W/C ratio of 0.55 was used for casting of all the beams. The average compressive strength of concrete was found to be 29.11 N/mm².

III. SUGGESTIONS FOR STUDY

- To study the effectiveness of the treatment measure for various transverse steel reinforcement ratios of beams and various FRP ratios.
- Different patterns of wrapping of fibres to study its effectiveness could be made.
- The effectiveness of FRP composite treatment measure can be studied for various cross-sections and different structural elements.
- Analytical procedures for reinforced concrete and masonry wrapped with FRP materials have to be developed, validated and implemented through laboratory testing.
- Behaviour of different loading conditions could be tried.
- The effectiveness of using FRP composites with polyester resin in rehabilitation of structural elements could be studied.
- Economization of resin by adding filler materials and its effect on the performance of the treated beams could be tried.



(A High Impact Factor, Monthly, Peer Reviewed Journal) Visit: <u>www.ijirset.com</u>

Vol. 8, Issue 4, April 2019

Physical properties of coarse aggregate

Sl.no	Characteristics	Value
1	Туре	Crushed
2	Specific gravity	2.64
3	Water absorption	0.5%
4	Bulk Density	1.38
5	Fineness modulus	7.88

Physical properties of cement

Sl.no	Name of the test	Result
1	Fineness test	7%
2	Standard consistency test	26%
3	Specific gravity	3.14

Mix proportion

Water	Cement	Fine Aggregate	Coarse Aggregate
186	340 Kg/m ³	644 Kg/m ³	1178 Kg/m ³
0.50	1	1.89	3.46

IV. RESULT

Test result for Normal Concrete(M ₂₀)			
Compressive strength	14 days: 24.50 N/mm ²		
Compressive strength	28 days: 30.93 N/mm ²		
Split tensile strength	28 days: 2.21 N/mm ²		
Flexural strength	28 days: 2.89 N/mm ²		



(A High Impact Factor, Monthly, Peer Reviewed Journal)

Visit: <u>www.ijirset.com</u>

Vol. 8, Issue 4, April 2019

REFERENCES

- Ahmed Khalifa, William J.Gold, Antonio Nanni and Abdel Aziz (1998) "Contribution of Externally Bonded FRP to Shear Capacity of RC Flexural Members" Journal of Composites for Construction, Vol. 2, No. 4, pp. 195-202.
- [2] Akhrawat Lenwari, Thaksin Thepchatri and Pedro Albrecht (2006) "Debonding Strength of Steel Beams Strengthened with CFRP Plates" Journal of Composites for Construction, Vol. 10, No. 1, pp. 69-78.
- [3] Alex Li, ules Assih and Yves Delmas (2001), "Shear Strengthening of RC Beams with Externally Bonded CFRP Sheets" Journal of Structural Engineering, Vol. 127, No. 4, pp. 374-380.
- [4] Anders Carolin and Bjorn Täljsten (2005) "Experimental Study of Strengthening for Increased Shear Bearing Capacity" Journal of Composites for Construction, Vol. 9, No. 6, Dec., pp. 488-496.
- [5] Bimal Babu Adhikary and Hiroshi Mutsuyoshi (2004)"Behavior of Concrete Beams Strengthened in Shear with Carbon-Fiber Sheets" Journal of Composites for Construction, Vol. 8, No. 3, pp. 258-264.
- [6] Cao S.Y, Chen J.F., Teng J.G., Hao Z, Chen J.,(2005)" Debonding in RC Beams Shear Strengthened with Complete FRP Wraps" Journal of Composites for Construction, Vol. 9, No.5, pp. 417-428.
- [7] Carlo Pellegrino and Claudio Modena, (2002) "Fiber Reinforced Polymer Shear Strengthening of Reinforced Concrete Beams with Transverse Steel Reinforcement" Journal of Composites for Construction, Vol. 6, No.2, pp. 104-111.
- [8] Chaallal O., M.J. Nollet and D. Perraton, (1998) "Shear Strengthening of RC Beams By Externally Bonded Side CFRP Strips" Journal of Composites for Construction, Vol. 2, No. 2, pp. 111-113.
- [9] Chan T. K., Cheong H. K. and Nguyen D. M. (2001) "Experimental Investigation on Delamination Failure of CFRP Strengthened Beams" International Conference on Advanced Technologies in Design, Construction and Maintenance of Concrete Structures, pp. 1-7.
- [10] Chen J. F and Teng J. G., (2001) "Anchorage Strength Models for FRP and Steel Plates Bonded to Concrete" Journal of Structural Engineering, Vol. 127, No. 7, pp. 784-791.
- [11] Chen J. F and Teng J. G., (2003) "Shear Capacity of Fiber Reinforced Polymer Strengthened Reinforced Concrete Beams: Fiber Reinforced Polymer Rupture", Journal of Structural Engineering, Vol. 129, No. 5, pp. 615-625.
- [12] Christophe Deniaud and J.J Roger Cheng, (2003) "Reinforced Concrete T-Beams Strengthened in shear with Fiber Reinforced Polymer Sheets" Journal of Composites for Construction, Vol. 7, No. 4, pp 417-428.
- [13] Ghani Razaqpur A., Burkan O. Isgor, Greenaway S. and Alistair Selley (2004)" Concrete Contribution to the Shear Resistance of Fiber Reinforced Polymer Reinforced Concrete Members" Journal of Composites for Construction, Vol. 8, No. 5, pp. 452-460.
- [14] Guido Camata, Enrico Spacone, Riadh Al-Mahaidi and Victor Saouma (2004) "Analysis of Test Specimens for Cohesive Near-Bond Failure of Fiber-Reinforced Polymer-Plated Concrete" Journal of Composites for Construction, Vol. 8, No. 6, pp. 528-538.
- [15] Hamid Rahimi and Allan Hutchinson (2001) "Concrete Beams Strengthened with Externally Bonded FRP Plates" Journal of Composites for Construction, Vol. 5, No. 1, pp. 44-56.
- [16] Huy Binh Pham and Riadh Al-Mahaidi, (2006) "Prediction of Models for Debonding Failure Loads of Carbon Fiber Reinforced Polymer Retrofitted Reinforced Concrete Beams" Journal of Composites for Construction, Vol. 10, No. 1, pp. 48-59.
- [17] Khalifa, A., Tumilian, G., Nanni, and Belarbi, A., (1999) "Shear strengthening of Continuous RC Beams Using Externally Bonded CFRP Sheets," SP-188, American Concrete Institute,Proc., 4th International Symposium on FRP for Reinforcement of Concrete Structures (FRPRCS4), Baltimore, pp. 995-1008.
- [18] Khalifa A. and Nanni A. (2002)"Rehabilitation of Rectangular Simply Supported RC Beams with Shear Deficiencies Using CFRP Composites," Construction and Building Materials, Vol. 16, No. 3, pp. 135-146.
- [19] Laura De Lorenzis and Antonio Nanni, (2001) "Shear Strengthening of Reinforced Concrete Beams with Near-Surface Mounted Fiber-Reinforced Polymer Rods" ACI Structural Journal, pp. 60-68.



(A High Impact Factor, Monthly, Peer Reviewed Journal)

Visit: <u>www.ijirset.com</u>

Vol. 8, Issue 4, April 2019

- [20] Lu X.Z., Teng J.G., Ye L.P. and Jiang J.J., (2004) "Bond-Slip Models for FRP Sheet/Plate-to-Concrete Interfaces" Proc. of 2nd international Conference of advanced polymer composites for structural applications in construction, pp. 152-161.
- [21] Lu, X.Z., Chen, J.F., Ye, L.P., Teng, J.G. and Rotter, J.M. (2005) "Theoretical analysis of FRP stress distribution in u jacketed RC beams", Proc. 3rd Int. Conference on Composites in Construction, pp. 541-548.
- [22] Prodromos D. Zararis and George Ch. Papadakis (2001) "Diagonal Shear Failure and Size Effect in RC Beams without Web Reinforcement" Journal of Structural Engineering, Vol. 127, No. 7, pp. 733-742.
- [23] Raghu A. (2000) "An assessment of In-situ Reinforced Concrete Joists" ASCE Structures Congress, Vol. 100, pp. 1-15.
- [24] Rob Irwin and Amar Rahman (2002) "FRP Strengthening of Concrete Structures-Design Constraints and Practical Effects on Construction Detailing"
- [25] Tom Norris, Hamid Saadatmanesh and Mohammed R. Ehsani, (1997) "Shear and Flexural Strengthening of R/C Beams with Carbon Fiber Sheets" Journal of Structural Engineering, Vol.123, No. 7, pp. 903-911.
- [26] Ugo Ianniruberto and Maura Imbimbo (2004)" Role of Fiber Reinforced Plastic Sheets in Shear Response of Reinforced Concrete Beams: Experimental and Analytical Results" Journal of Composites for Construction, Vol. 8, No. 5, pp. 415-424.
- [27] Xiong G. J., Yang J.Z. and Ji Z.B. (2004) "Behaviour of Reinforced Concrete Beams Strengthened with Externally Bonded Hybrid Carbon Fibre-Glass Fibre Sheets" Journal of Composites for Construction, Vol. 8, No. 3, pp. 275-278.
- [28] Ye L. P., Lu X. Z., and Chen J. F., (2005) "Design Proposals for the debonding Strengths of FRP Strengthened RC Beams in the Chinese Design Code" Proc. of International Symposium on Bond Behavior of FRP in Structures, 7-9, Hong Kong, China, pp 45-54.
- [29] Yu-Fei Wu and Mike P. Dare (2004) "Axial and Shear Behavior of Glass Fiber Reinforced Gypsum Wall Panels: Tests" Journal of Composites for Construction, Vol. 8, No. 6, pp. 569-578.
- [30] Zhichao Zhang and Cheng-Tzu Thomas Hsu, (2005) "Shear Strengthening of Reinforced Concrete Beams Using Carbon Fiber Reinforced Polymer Laminates" Journal of Structural Engineering, Vol. 9, No. 2, pp. 158-16